

- 1- All dimensions in meters unless stated.
- 2- Don't scale from this drawing.
- 3- Any description found in the drawing is to be immediately brought to the notice and clarified with the main designer or supply unit.



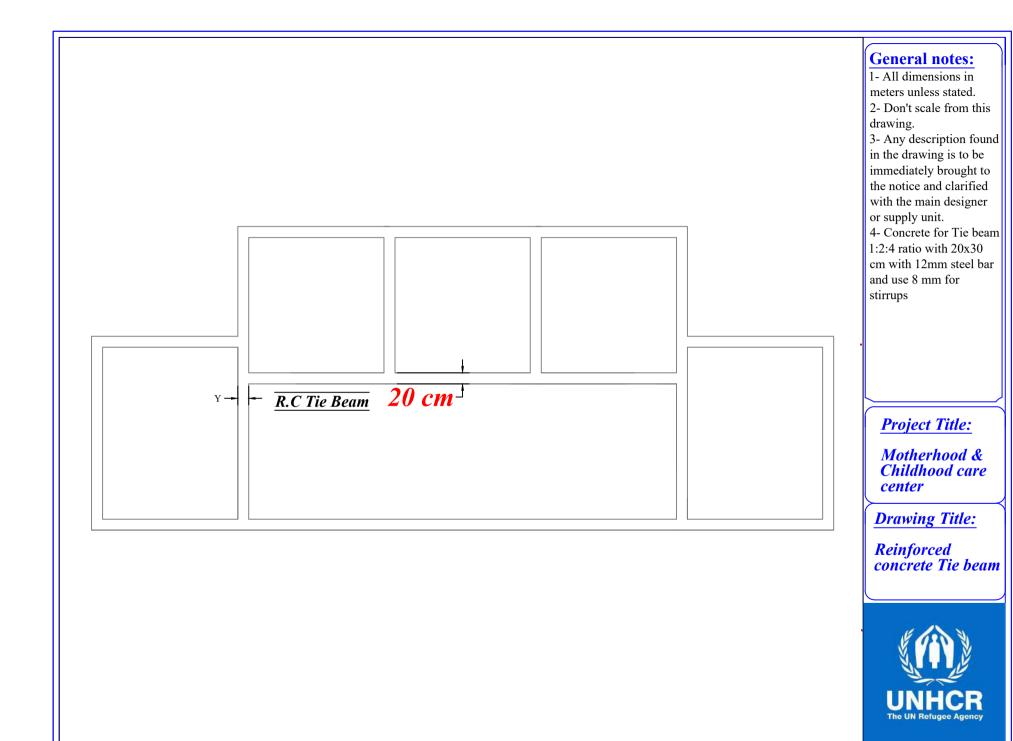
Project Title:

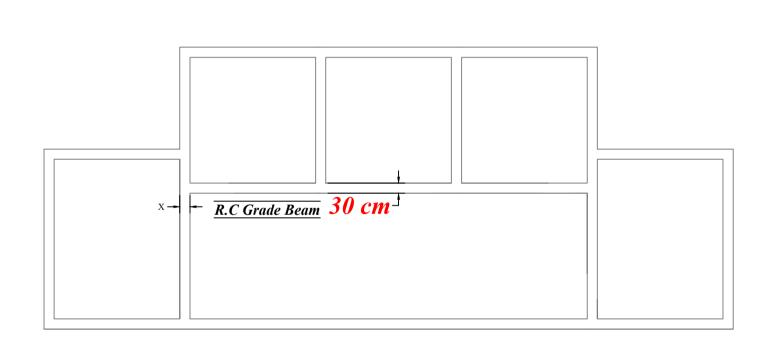
Motherhood & Childhood care center

Drawing Title:

Rooms layout







- 1- All dimensions in meters unless stated.
- 2- Don't scale from this drawing.
- 3- Any description found in the drawing is to be immediately brought to the notice and clarified with the main designer or supply unit.
- 4- Concrete for Grade beam 1:2:4 ratio with 40x30 cm with 12mm steel bar and use 8 mm for stirrups

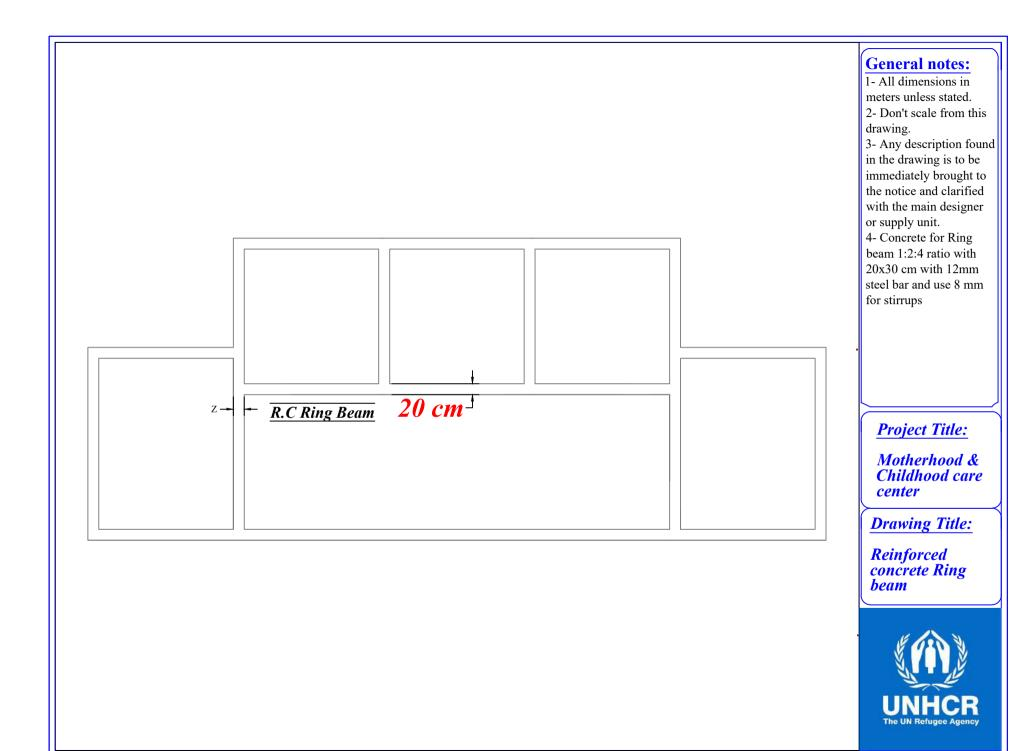
Project Title:

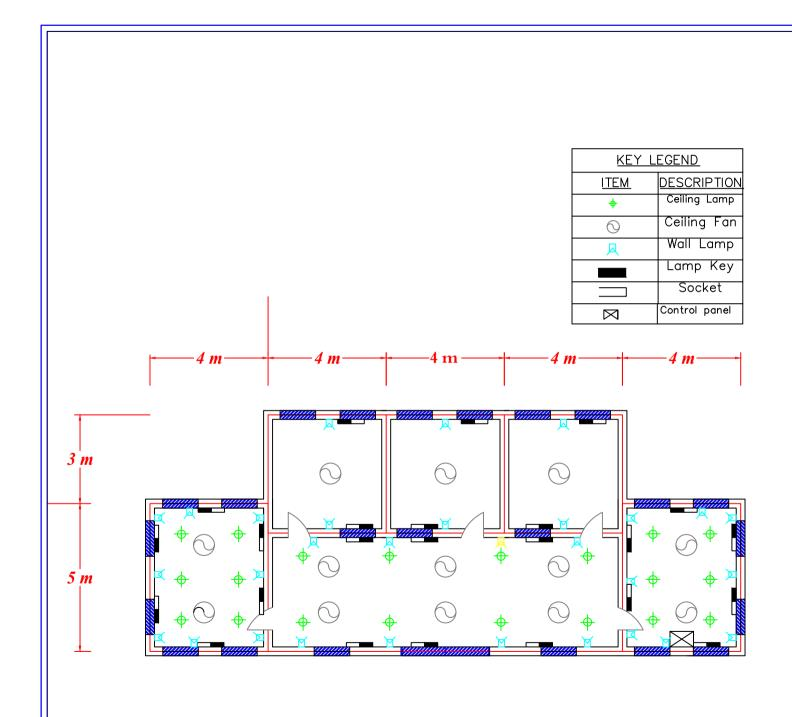
Motherhood & Childhood care center

Drawing Title:

Reinforced concrete Grade beam







- 1- All dimensions in meters unless stated.
- 2- Don't scale from this drawing.
- 3- Any description found in the drawing is to be immediately brought to the notice and clarified with the main designer or supply unit.

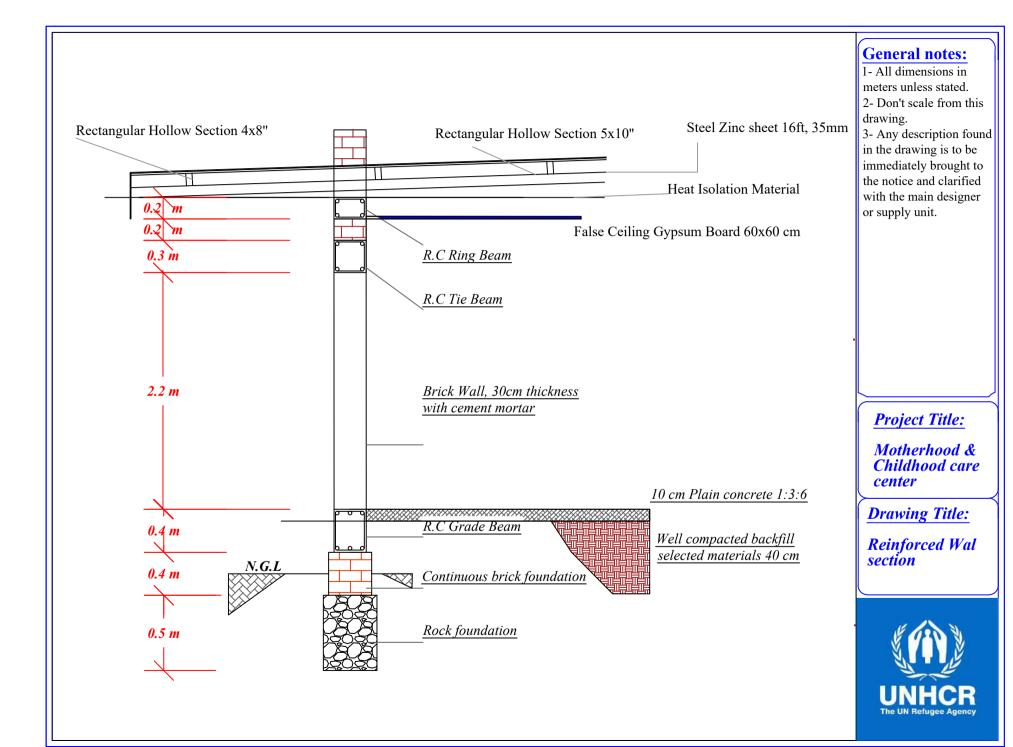
Project Title:

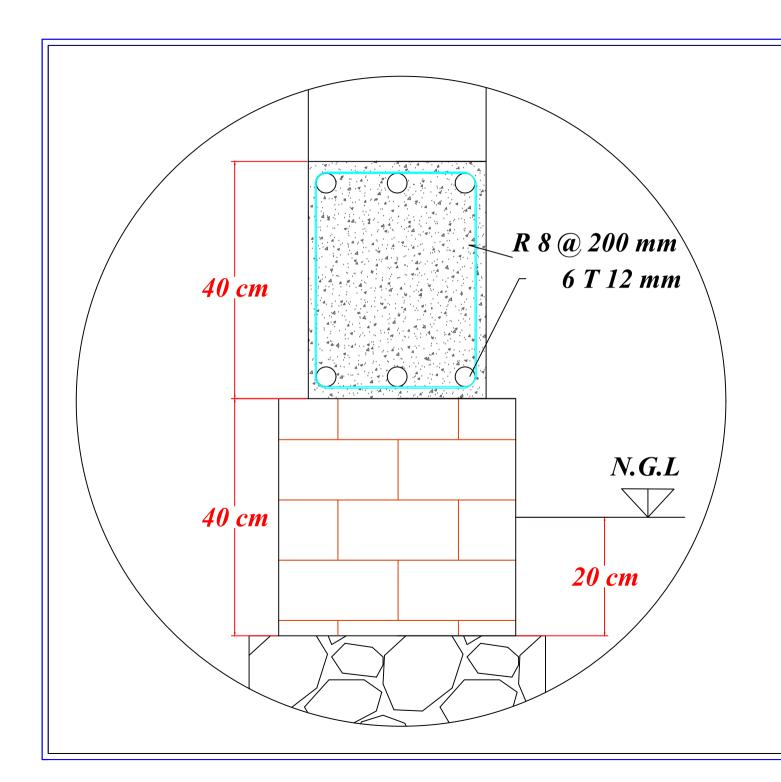
Motherhood & Childhood care center

Drawing Title:

Electrical details







- 1- All dimensions in meters unless stated.
- 2- Don't scale from this drawing.
- 3- Any description found in the drawing is to be immediately brought to the notice and clarified with the main designer or supply unit.

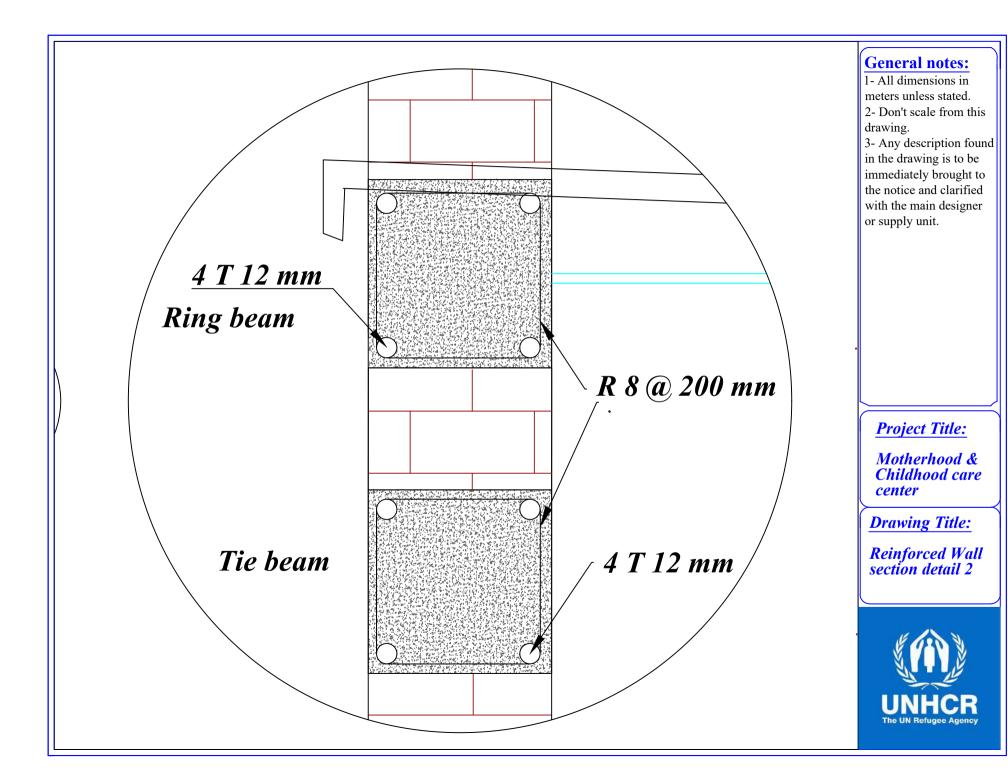
Project Title:

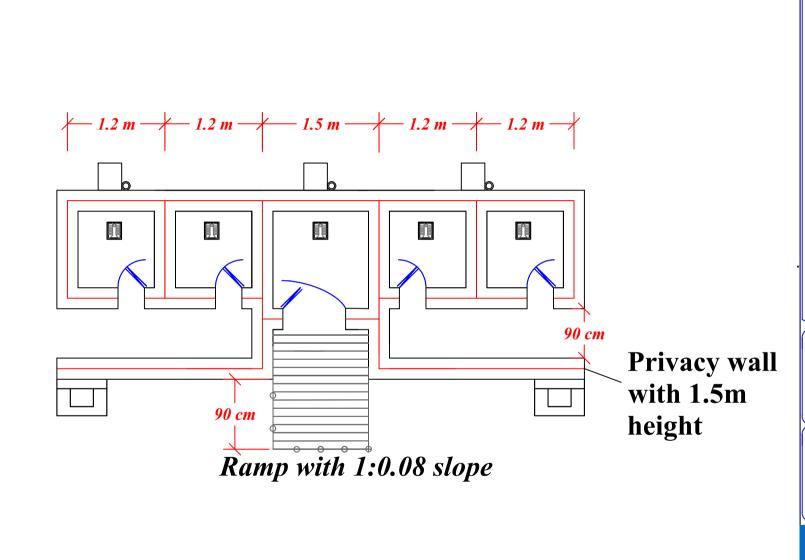
Motherhood & Childhood care center

Drawing Title:

Reinforced Wall section detail 1







- 1- All dimensions in meters unless stated.
- 2- Don't scale from this drawing.
- 3- Any description found in the drawing is to be immediately brought to the notice and clarified with the main designer or supply unit.

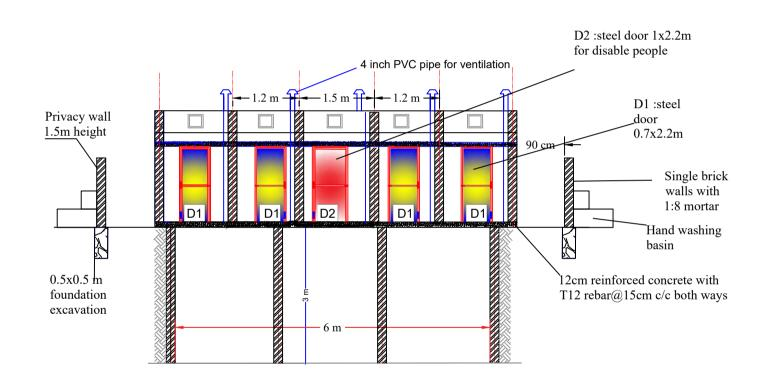
Project Title:

Motherhood & Childhood care center

Drawing Title:

Latrine- Plan





- 1- All dimensions in meters unless stated.
- 2- Don't scale from this drawing.
- 3- Any description found in the drawing is to be immediately brought to the notice and clarified with the main designer or supply unit.

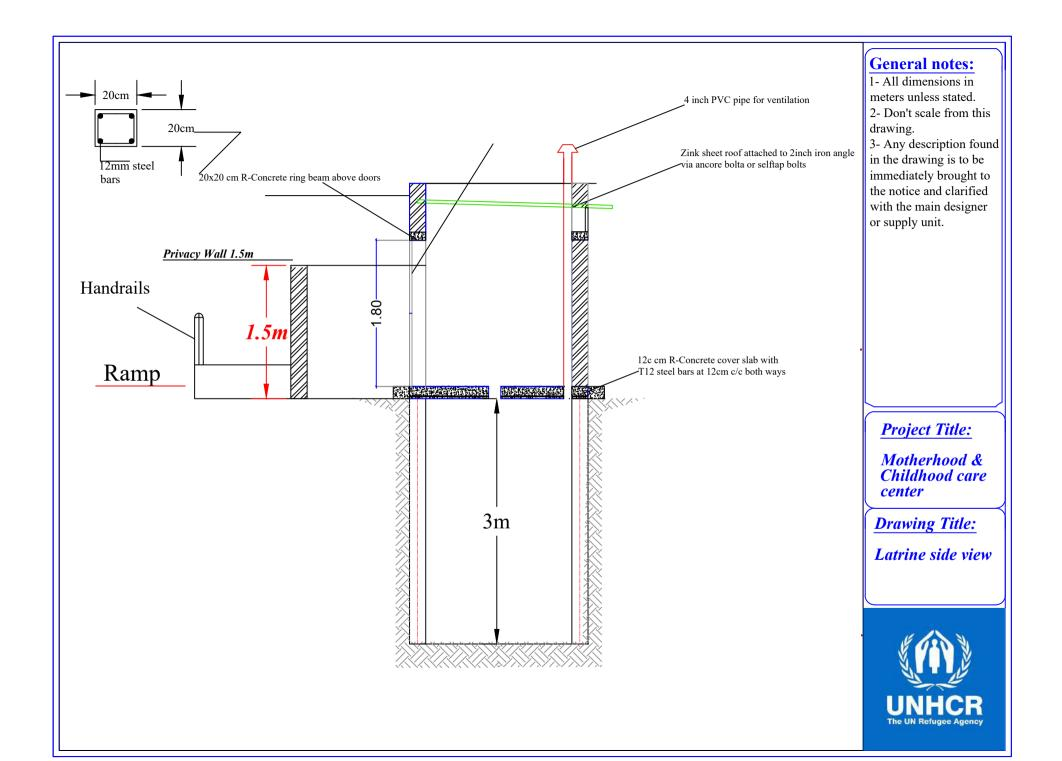
Project Title:

Motherhood & Childhood care center

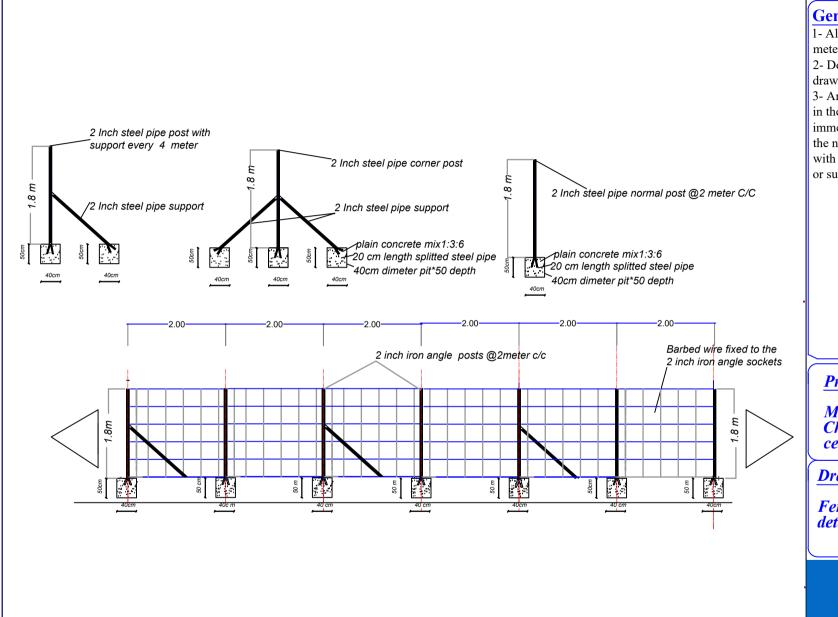
Drawing Title:

Latrine front view





General notes: 1- All dimensions in meters unless stated. 2- Don't scale from this drawing. 3- Any description found in the drawing is to be immediately brought to 2 Inch steel pipe post with support every ten meter the notice and clarified 2 Inch steel pipe corner post with the main designer 1.8 m or supply unit. 1.8 m -2 linch steel pipe normal post @2 meter C/C /2 Inch steel pipe support 2 Inch steel pipe support plain concrete mix1:3:6 50 cm length splitted iron angle plain concrete mix1:3:6 plain concrete mix1:3:6 40 cm length splitted steel pipe 40x40x40cm 4.0 m 2.00 2.00 Barbed wire fixed to the 2 inch iron angle sockets the 4*8 steel pipe steel frame sheeted mesh is spaced @25cm c/c Double 4*8 steel box pipe poste with good quality steel mesh 0,12 **Project Title:** Motherhood & Childhood care center 3 heavey hinges in **Drawing Title:** each side Fence section 3.0 m detail 1 drop bolts with holder 3 heavey hinges in each side



- 1- All dimensions in meters unless stated.
- 2- Don't scale from this drawing.
- 3- Any description found in the drawing is to be immediately brought to the notice and clarified with the main designer or supply unit.

Project Title:

Motherhood & Childhood care center

Drawing Title:

Fence section detail 2

